





## WILD ABOUT WOODPECKERS

Date: \_\_\_\_\_

Make a Pileated Woodpecker Caller!

You will need: 2 popsicle sticks, 1 large rubber band (like one you find on broccoli or other produce), plus 2 smaller rubber bands


**Step 1**. Gently bend one of the popsicle sticks so that it has a slight curve. Be careful not to bend too far, it will break!

**Step 2.** Place the large elastic band lengthwise around the bent popsicle stick. There should be a small space between the elastic and the popsicle stick on the underside of the curve.

**Step 3**. Place the curved popsicle stick on top of the flat one so that the underside of the curve creates a space between the sticks.

**Step 4.** Use the 2 smaller elastics to hold the ends of the popsicle sticks together.


**Step 5.** Put your lips on middle of the woodpecker caller and blow!





## WEEK 4

"Adopt the pace of nature: her secret is patience." -Ralph Waldo Emerson
















www.ecoforestry.ca